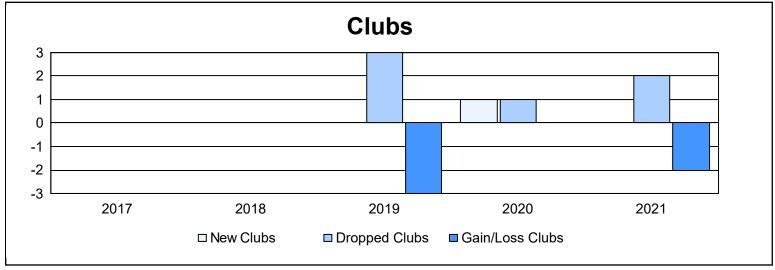
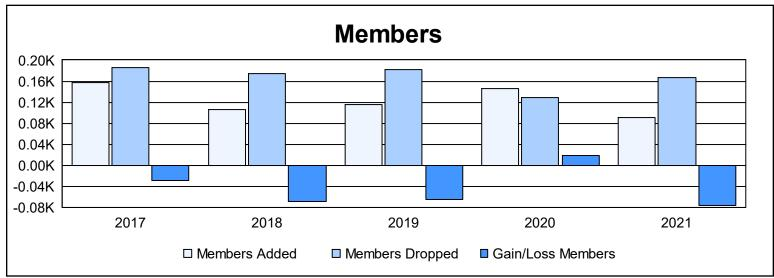
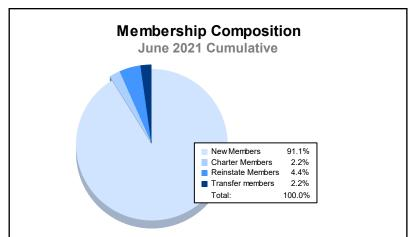
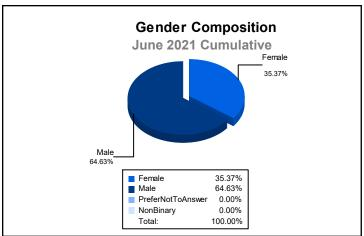
District 18 L As of June 2021 Cumulative

| Year | New Clubs | Dropped Clubs | Gain/ Loss Clubs | New Members | Charter Members | Reinstate Members | Transfer Members | Total Member Added | Total Members Dropped | Gain/ Loss Members |
|-----------|--------------|------------------|------------------------|----------------|--------------------|----------------------|---------------------|--------------------------|-----------------------------|--------------------------|
| 2016-2017 | 0 | 0 | 0 | 145 | 1 | 2 | 9 | 157 | 186 | -29 |
| 2017-2018 | 0 | 0 | 0 | 97 | 2 | 0 | 7 | 106 | 174 | -68 |
| 2018-2019 | 0 | 3 | -3 | 106 | 0 | 5 | 5 | 116 | 182 | -66 |
| 2019-2020 | 1 | 1 | 0 | 111 | 25 | 4 | 6 | 146 | 128 | 18 |
| 2020-2021 | 0 | 2 | -2 | 82 | 2 | 4 | 2 | 90 | 166 | -76 |
| Average | 0 | 1 | -1 | 108 | 6 | 3 | 6 | 123 | 167 | -44 |









MBR0065 Page 2 of 2 9/7/2021 3:00:57AM